international Burn Injury Database

incorporating the UK

National Burn Injury Database (NBID)



covering

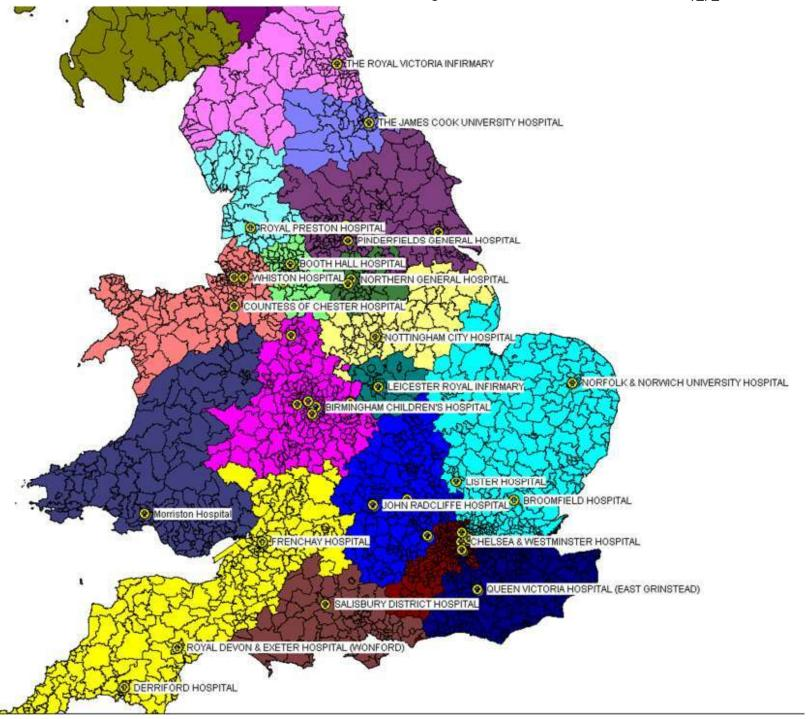
Elderly

2010 to 2014 inc



This covers only England and Wales at present. Designation of burn services will not conclude in

Figure	P1		Map of Burn Service catchment areas	the forseeable future. After that each service will be a Burn Centre (BC), Burn Unit (BU) or Burn Facility (BF). There are likely to remain a number of Plastic Surgery Units (PSU) and District General Hospitals (DGH) offering some form of in-patient burn care.
Figure	P2	Elderly	Where people get injured related to Region of England and Wales (E&W)	Summated figures from the database for 2003 to date for acute injury seen in burn services.
Figure	Р3	Elderly	Living Space where people get injured related to Region of E&W	
Figure	P4	Elderly	What Activity people are involved in when they get injured in the Regions of E&W	
Figure	P5	Elderly	Types of burn injury occuring	
Figure	P6	Elderly	Commonest Sources of injury in E&W	Broken down by Injury Severity Threshold levels: BC (Burn Centre-most severe), BU (Burn Unit-severe) and BF (Burn Facility-moderate)
Figure	P7	Elderly	Average Cost for the Commonest Sources of injury in E&W	Broken down by Injury Severity Threshold levels: BC (Burn Centre-most severe), BU (Burn Unit-severe) and BF (Burn Facility-moderate). Based on the Manchester adult Patient Level Costing
Figure	Р8	Elderly	Injury numbers year on year by Age Group	The rise in numbers reflects the increase in cases being reported to iBID, and not necessarily a rise in incidence.
Figure	Р9	Elderly	Injury numbers year on year by Region of E&W	
Figure	P10	Elderly	Injury numbers year on year by Injury Type	
Figure	P11	Elderly	Injury numbers per month of the year by Injury Type	
Figure	P12	Elderly	Injury numbers by day of the week by Injury Type	
Figure	P13	Elderly	Injury numbers by time of the day by Injury Type	



IBID_Yrs Inc BURN Yes ACUTE_INJURY 1 REFUSAL 0 **ADMISSION** (All) TRNID_YR (Multiple Items) FIN_YR (All) GROUP_AGE1 Elderly

Count of IBID_MAIN_ID	Commissioning::OD_NW					
LOCALITY	Midlands	North	S.East	S.West	Grand	l Total
01 Own Home		613	1438	1115	553	3719
02 Other Private Dwelling		19	38	49	20	126
03 Office Place Of Work			4	7	1	12
04 Industrial Place Of Work		10	42	13	13	78
05 School / College				1		1
06 RTA		1	1			2
07 Motor Vehicle - Not RTA		7	17	10	13	47
08 Other Transport			4	5	2	11
09 Camping / Caravan / Boat		4	15	11	5	35
10 Hotel / Restaurant / Disco		2	23	18	4	47
11 Nursing Home		8	23	6	8	45
12 Residential Home		18	25	22	9	74
13 Hospital / Hospice		10	10	16	11	47
14 Open Space		8	23	17	12	60
15 Farm		2	3	3	7	15
18 Beach		1	2			3
20 Street or Roadway			1			1
21 Trade or Service area				1	4	5
22 Industrial or Construction area				1		1
98 Other		11	22	24	8	65
99 Unknown		7	15	44	19	85
(blank)		1	19	174	57	251
Grand Total		722	1725	1537	746	4730

IBID_Yrs Inc BURN Yes ACUTE_INJURY 1 REFUSAL 0 **ADMISSION** (AII) TRNID_YR (Multiple Items) FIN_YR (AII) GROUP_AGE1 Elderly

Count of IBID_MAIN_ID	Commissioning::OD_N	W				
LIVINGSPACE	Midlands	North	S.East	S.West	Grand	d Total
01 Kitchen		245	734	511	271	1761
02 Bathroom		74	139	167	71	451
03 Bedroom		72	112	135	48	367
04 Living Room		139	290	168	70	667
05 Hall		13	7	11	8	39
06 Garage / Carport		12	14	21	9	56
07 Outhouse		6	9	8		23
08 Garden / Yard		62	116	93	67	338
09 Verandah / Balcony				3		3
10 Drive			4		1	5
11 Shed or outhouse			3	1	5	9
12 Tent			1		2	3
97 Not applicable		8	60	10	21	99
98 Other		38	78	80	22	218
99 Unknown		50	106	147	69	372
(blank)		3	52	182	82	319
Grand Total		722	1725	1537	746	4730

GROUP_AGE1

IBID_Yrs Inc
BURN Yes
ACUTE_INJURY 1
REFUSAL 0
ADMISSION (All)
TRNID_YR (Multiple Items)
FIN_YR (All)

Elderly

Count of IBID_MAIN_ID	Commissioning::OD_N	NW .				
ACTIVITY	Midlands	North	S.East	S.West	Grand	d Total
01 Transport		1	13	9	6	29
02 Employment		20	54	29	19	122
03 Housework		39	73	87	31	230
04 Washing / Bathing		65	120	150	59	394
05 Food Preparation		186	621	448	229	1484
06 Sleep / Rest		53	117	113	39	322
07 Child Play / Exploration				3	1	4
08 Houshold DIY		46	106	79	41	272
09 Vehicle DIY		10	9	11	6	36
10 Hobby		10	13	19	8	50
11 Sport			1	5	2	8
12 Amusement / Entertainment		1	15	15	7	38
13 Socialising / Eating / Drinking		7	46	34	35	122
14 Argument / Fight		3	1	3		7
97 No Specific Activity		126	214	124	56	520
98 Other		105	234	122	115	576
99 Unknown		50	62	105	37	254
(blank)			26	181	55	262
Grand Total		722	1725	1537	746	4730

IBID_Yrs	Inc
BURN	Yes
ACUTE_INJURY	1
REFUSAL	0
ADMISSION	(AII)
TRNID_YR	(Multiple Items)
FIN_YR	(AII)
GROUP_AGE1	Elderly

Count of IBID_MAIN_ID	AGE_GRPV1					
Injury_Grp	55-64yrs	65-74yrs	75-84yrs	85-119yrs	Grand	l Total
Accelerant		72	325	172	42	611
Contact		92	248	180	88	608
Fire		49	234	162	106	551
HWSystem		18	158	233	197	606
Other		90	434	188	111	823
Spill		260	589	415	266	1530
(blank)		1				1
Grand Total		582	1988	1350	810	4730

IBID_Yrs Inc BURN Yes ACUTE_INJURY 1 REFUSAL 0 **ADMISSION** (All) TRNID_YR (Multiple Items) FIN_YR (All) GROUP_AGE1 Elderly

Grand 1 22 47 41	Total 141 133
47 41	
41	133
	118
19	59
20	58
11	23
12	21
	13
1	12
4	8
	7
1	7
1	5
3	4
	2
156	226
30	57
9	53
11	49
19	31
4	29
9	23
14	21
6	16
8	15
10	14
11	12
3	9
ว	8
	30 9 11 19 4 9 14 6 8 10

				_				_
	B01 Open Coal Fire		1	5			1	7
	E01 Metal Molten			3	1		3	7
	E05 Bitumen			2			4	6
	B04 Coal effect fire			3	1		1	5
	A02 Gas Hob		1	1			3	5
	A05.1 Oven Door		2	1			2	5
	A08 Barbecue			1			2	3
	F07.1 Hair Straighteners			1			1	2
	E04 Syrup (Non Burning)						2	2
	B07 LPG (Propane) Heater		1					1
	B06 Paraffin Heater			1				1
	F05.1 Fire Walking						1	1
Fire	A02 Gas Hob	3	32	56	5	2	23	121
	F04 Garden Or Bonfire	2	22	50	2	3	34	113
	C01 Fat (Burning)	1	8	33	6		29	77
	F03 Building On Fire	9	28	17	9	1	3	67
	B05 Gas Fire	1	20	14	3		7	45
	A05 Oven	1	5	9	1	1	7	24
	B03 Electric Heater	2	4	11			1	18
	B01 Open Coal Fire	1	8	5	1		1	16
	B09 Other Heater		2	6			5	13
	A09 Other Cooker		3	4	2		3	12
	A06 Grill			4	1		2	7
	A04 LPG (Propane) Cooker		1	3			2	6
	A03 Electric Hob		2	3				5
	A08 Barbecue		1	1			3	5
	B02 Solid Fuel Heater			2	1		2	5
	B07 LPG (Propane) Heater	1		1			2	4
	F05 Uncontained External Fire		1	3				4
	B04 Coal effect fire	1		1			1	3
	A07 Camping Stove						2	2
	A01 Solid Fuel Cooker		1				1	2
	B08 Camping Heater						1	1
	B06 Paraffin Heater			1			_	1
HWSystem	F01 Central Heating Radiator		18	197	9	3	54	281
-,	Q01 Bathing Immersion	4	94	78	6	6	31	219
	N06 Tap Splash/Spill	·	5	22	1	1	19	48
	Q07 Shower		11	12	1	_	6	30
	F02 Central Heating Pipe		2	12	-		4	18
	Q02 Sink Immersion		2	5			3	10
	QUE SIIIK IIIIIICI SIOII		_	•			3	10

Figure P6

Other	F09 Burn : Unknown	6	13	70	4	1	50	144
	U02 Alkali		1	94			1	96
	U09 Other Chemical		3	76	1			80
	F08 Hotwater Bottle		1	33	2	1	31	68
	(blank)	1	3	30	4		14	52
	Q04 Other Steam		3	12	2		28	45
	U01 Acid		2	40			1	43
	V01 Domestic Circuit Electrocution		1	34			1	36
	U04 Cement			28				28
	Q03 Steam From Kettle			4	2		22	28
	W01 Sunburn			14			14	28
	Q09 Scald : Unknown		2	9	2		9	22
	Q06 Vehicle Radiator			6	2	2	10	20
	V09 Other Electrical		2	12			5	19
	B05 Gas Fire		6	9			3	18
	F10 Burn from hot object (other)			6			9	15
	V04 Discharge Flash (No Electrocution)		1	5	1		2	9
	W09 Other Radiation			2			7	9
	Q05 Aqueous solution		2	2		2	1	7
	B09 Other Heater		1	5			1	7
	P10 Pan handle			1			5	6
	B03 Electric Heater			4			2	6
	A09 Other Cooker			4		1	1	6
	U05 Petroleum Product		2		1		3	6
	U03 Hydrofluoric Acid			3			1	4
	A05 Oven			1			2	3
	A03 Electric Hob			3				3
	S99 Friction (other)			3				3
	W07 Radiotherapy						2	2
	A02 Gas Hob			1	1			2
	A05.1 Oven Door			1				1
	Z04 Toxic Epidermal Necrosis	1						1
	B01 Open Coal Fire			1				1
	V02 High Tension Circuit Electrocution		1					1
	Z09 Other Skin Disease			1				1
	W06 Laser		1					1
	V03 Lightening Electrocution		1					1
	R99 Cold burn (other)			1				1
Spill	N01 Kettle Spill		26	154	11	3	141	335
	P02 Tea Cup		7	115	8	8	135	273

IBID_Yrs Inc BURN Yes ACUTE_INJURY 1 REFUSAL 0 (All) **ADMISSION** (Multiple Items) TRNID_YR FIN_YR (All) GROUP_AGE1 Elderly

Average of N_PLC2		BCUK10							
Injury_Grp	SOURCEOFINJURY	ВС	ВU	BF	D	nK sE	3F mi	nor	Grand Total
Accelerant	CO2 Petrol Ignition		£89,263	£29,792	£5,808	£772	£386	£1,685	£11,605
	CO3 Paraffin Ignition		£1,548	£33,199	£9,457				£15,111
	CO4 LPG (Propane) Ignition			£12,161	£5,055	£0		£702	£3,989
	C05 White Spirit / Turpentine Ignition		£88,319	£49,058	£12,803			£0	£36,657
	C06 Barbeque Lighter Fuel Ignition				£965			£5,793	£1,931
	C06.1 Pressurised spray canister ignition		£2,316		£772	£0		£965	£965
	C06.2 Hair Treatment ignition				£12,738				£12,738
	C07 Welding torch				£4,864	£0		£772	£3,585
	C09 Other Ignition		£72,405	£27,301	£7,875	£772	£386	£3,261	£12,037
	D01 Matches			£40,169	£14,153				£34,165
	D02 Fireworks			£27,020				£772	£7,334
	D03 Smoking materials		£6,533	£41,569	£13,227	£5,082	£3,783	£4,524	£19,001
	D04 Cigarette Lighter		£9,517	£17,164	£7,959	£0	£965	£2,027	£7,625
	D05 Candle	£	130,805	£34,740	£9,779			£933	£17,439
	D09 Other Inflammable		£6,111	£24,626	£6,062		£6,112	£2,357	£9,277
Contact	A01 Solid Fuel Cooker				£11,002			£2,027 £933 2 £2,357 £0	£7,334
	A02 Gas Hob			£26,637	£0			£0	£5,327
	A03 Electric Hob			£10,425	£6,088	£0		£1,506	£3,539
	A05 Oven			£11,969	£3,989	£0		£609	£1,918
	A05.1 Oven Door			£12,738	£0			£702 £0 £5,793 £965 £772 £3,261 £772 £4,524 £2,027 £933 £2,357	£5,404
	A06 Grill			£15,440	£6,755			£0	£5,308
	A08 Barbecue				£2,316			£0	£772
	A09 Other Cooker				£11,083			£77	£3,222
	B01 Open Coal Fire			£40,922	£13,743			£0	£15,662
	B02 Solid Fuel Heater				£2,151			£483	£1,261
	B03 Electric Heater			£27,518	£12,036	£13,124		£5,318	£12,981
	B04 Coal effect fire				£6,433	£5,021		£0	£4,864
	B05 Gas Fire				£10,582	£0	£61,760	£8,880	£11,747

	B06 Paraffin Heater			£4,632				£4,632
	B07 LPG (Propane) Heater	540.005	£0	67.246			60 707	£0
	B09 Other Heater	£10,036	£20,702	£7,248			£2,737	£8,489
	E01 Metal Molten			£3,668	£0		£1,029	£2,013
	E02 Fat (Non Burning)		£20,356	£6,702	£110		£683	£2,645
	E03 Plastic Molten			£0	£0		£331	£221
	E04 Syrup (Non Burning)						£772	£772
	E05 Bitumen			£6,371			£193	£2,252
	E09 Other Molten			£3,088			£140	£386
	F05.1 Fire Walking						£1,544	£1,544
	F06 Hot Engine Part / Exhaust		£121,373	£1,568			£901	£16,294
	F07 Iron / Clothes Press			£6,087	£0		£1,073	£3,860
	F07.1 Hair Straighteners			£5,599			£0	£2,799
Fire	A01 Solid Fuel Cooker		£46,727				£772	£23,750
	A02 Gas Hob	£5,594	£27,123	£8,606	£53,810	£4,053	£3,457	£14,242
	A03 Electric Hob		£7,529	£12,458				£10,486
	A04 LPG (Propane) Cooker		£38,606	£8,749			£0	£10,809
	A05 Oven	£386	£48,653	£6,541	£0	£1,544	£2,705	£13,458
	A06 Grill			£20,653	£2,316		£1,544	£12,573
	A07 Camping Stove						£772	£772
	A08 Barbecue		£28,574	£7,720			£2,573	£8,803
	A09 Other Cooker		£23,923	£3,023	£5,018		£5,919	£9,304
	B01 Open Coal Fire	£2,316	£23,067	£15,480	£0		£0	£16,516
	B02 Solid Fuel Heater			£10,036	£772		£772	£4,478
	B03 Electric Heater	£26,475	£42,655	£14,311			£772	£21,209
	B04 Coal effect fire	£7,902		£11,775			£28,564	£16,080
	B05 Gas Fire	£772	£31,187	£20,348	£15,183		£1,489	£21,452
	B06 Paraffin Heater		•	£0	,		,	£0
	B07 LPG (Propane) Heater	£10,293		£5,599			£386	£4,166
	B08 Camping Heater	-,		-,			£1,544	£1,544
	B09 Other Heater		£10,808	£1,801			£1,081	£2,910
	C01 Fat (Burning)	£12,856	£36,216	£7,615	£1,222		£3,088	£8,451
	F03 Building On Fire	£10,523	£44,590	£15,360	£8,710	£2,125	£26,835	£26,349
	F04 Garden Or Bonfire	£1,158	£22,071	£7,855	£1,544	£643	£681	£8,043
	F05 Uncontained External Fire	11,130	£44,010	£9,736	L1,544	1043	1001	£18,305
HWSystem	F01 Central Heating Radiator		£19,330	£10,936	£6,348	£1,415	£3,674	£9,830
HVVJYSLEIII	F01 Central Heating National F02 Central Heating Pipe		£17,370	£6,643	10,340	11,413	£3,074 £3,088	£7,045
	N06 Tap Splash/Spill		£36,827	£8,738	£2,316	£11,580	£2,600	£9,160
		£24,741	£28,297	£17,527	£15,055	£11,580 £10,197	£6,064	£20,390
	Q01 Bathing Immersion	124,741	£28,29/	£17,527	£15,055	£10,197	£0,004	£20,390


HWSystem	Q02 Sink Immersion		£17,370	£18,721			£5,661	£14,533
	Q07 Shower		£24,348	£9,811	£0		£1,673	£13,187
Other	A02 Gas Hob			£1,544	£9,264			£5,404
	A03 Electric Hob			£5,147				£5,147
	A05 Oven			£772			£0	£257
	A05.1 Oven Door			£7,143				£7,143
	A09 Other Cooker			£5,211		£2,316	£0	£3,860
	B01 Open Coal Fire			£14,091				£14,091
	B03 Electric Heater			£3,860			£0	£2,573
	B05 Gas Fire		£35,541	£19,193			£1,544	£21,701
	B09 Other Heater		£22,011	£10,229			£0	£10,451
	F08 Hotwater Bottle		£21,616	£7,089	£0	£4,055	£946	£4,249
	F09 Burn : Unknown	£1,908	£36,581	£7,952	£29,353	£2,316	£6,261	£10,253
	F10 Burn from hot object (other)			£5,822			£0	£2,329
	P10 Pan handle			£0			£1,081	£901
	Q03 Steam From Kettle			£1,207	£0		£211	£338
	Q04 Other Steam		£11,582	£6,112	£386		£358	£2,642
	Q05 Aqueous solution		£16,600	£2,509		£386	£2,316	£5,901
	Q06 Vehicle Radiator			£4,278	£0	£386	£386	£1,515
	Q09 Scald : Unknown		£31,943	£9,329	£772		£9,350	£10,615
	R99 Cold burn (other)			£0				£0
	S99 Friction (other)			£6,176				£6,176
	U01 Acid		£8,687	£700			£1,544	£1,091
	U02 Alkali		£54,046	£2,209			£772	£2,734
	U03 Hydrofluoric Acid			£2,316			£0	£1,737
	U04 Cement			£1,586				£1,586
	U05 Petroleum Product		£12,352		£8,492		£257	£5,661
	U09 Other Chemical		£3,088	£1,079	£0			£1,141
	V01 Domestic Circuit Electrocution		£11,969	£4,337			£0	£4,429
	V02 High Tension Circuit Electrocution		£7,720					£7,720
	V03 Lightening Electrocution		£10,536					£10,536
	V04 Discharge Flash (No Electrocution)		£46,606	£1,390	£0		£0	£5,950
	V09 Other Electrical		£13,708	£1,722			£772	£2,733
	W01 Sunburn			£1,944			£882	£1,413
	W06 Laser		£16,984					£16,984
	W07 Radiotherapy						£0	£0
	W09 Other Radiation			£23,355			£7,941	£11,366
	Z04 Toxic Epidermal Necrosis	£5,404		,			,	£5,404
	Z09 Other Skin Disease	•		£111,603				£111,603

Figure P7

Other	(blank)	£772	£32,599	£4,420	£0		£827	£4,668
Spill	C01 Fat (Burning)		£61,783	£6,273	£0		£1,729	£5,247
	N01 Kettle Spill		£20,519	£6,468	£2,386	£8,621	£2,275	£5,679
	NO2 Kettle Flex Pull Spill						£0	£0
	NO3 Saucepan Spill		£28,207	£5,091	£643	£3,474	£1,000	£4,335
	N04 Hot Water Bottle Spill		£22,313	£7,709	£1,674	£2,123	£1,123	£5,675
	N05 Bowl Spill		£0	£4,408	£0	£12,352	£1,386	£2,992
	N07 Feeding Bottle Warmer			£19,300				£19,300
	N09 Other Hot Fluid		£23,629	£3,804	£579	£7,977	£1,071	£3,324
	P01 Tea Pot		£21,003	£8,047	£8,492		£4,720	£7,266
	P02 Tea Cup		£22,940	£6,087	£48	£2,413	£2,019	£4,223
	P03 Coffee Pot		£14,091	£9,342			£1,372	£5,453
	P04 Coffee Cup	£0	£0	£4,752	£1,930	£772	£1,662	£2,986
	P05 Soups/Stews/Curries			£2,720	£1,158	£8,492	£3,104	£3,016
	P06 Milk			£1,544	£0		£0	£386
	P08 Microwaved Substance			£5,310	£772	£579	£1,319	£2,097
	P09 Other Hot Food			£1,988	£618		£1,118	£1,394
(blank)	(blank)			£1,544				£1,544
Grand Total		£28,830	£28,831	£7,296	£5,286	£4,788	£2,066	£8,043

Figure P7

IBID_Yrs	Inc
BURN	Yes
ACUTE_INJURY	1
REFUSAL	0
ADMISSION	(AII)
FIN_YR	(AII)
GROUP_AGE1	Elderly




Count of IBID_MAIN_ID	AGE_GRPV1					
TRNID_YR	55-64yrs	65-74yrs	75-84yrs	85-119yrs	Grand	l Total
	2003	22	93	96	51	262
	2004	25	105	98	47	275
	2005	31	142	92	56	321
	2006	55	158	134	59	406
	2007	57	233	172	90	552
	2008	57	247	205	99	608
	2009	67	246	186	113	612
	2010	105	305	232	138	780
	2011	95	314	241	144	794
	2012	104	385	250	177	916
	2013	152	474	324	172	1122
	2014	126	510	303	179	1118
	2015	80	335	197	115	727
Grand Total		976	3547	2530	1440	8493

IBID_Yrs	Inc
BURN	Yes
ACUTE_INJURY	1
REFUSAL	0
ADMISSION	(AII)
FIN_YR	(AII)
GROUP_AGE1	Elderly



Count of IBID_MAIN_ID	Commissioning::OD	_NW					
TRNID_YR	Midlands	North	S.East	S.West	Grand	Grand Total	
	2003	18	116	93	35	262	
	2004	29	139	63	44	275	
	2005	38	159	72	52	321	
	2006	34	190	128	54	406	
	2007	57	219	192	84	552	
	2008	71	207	203	127	608	
	2009	100	180	232	100	612	
	2010	148	267	252	113	780	
	2011	143	265	286	100	794	
	2012	169	315	312	120	916	
	2013	141	426	359	196	1122	
	2014	121	452	328	217	1118	
	2015	59	310	213	145	727	
Grand Total		1128	3245	2733	1387	8493	

IBID_Yrs	Inc
BURN	Yes
ACUTE_INJURY	1
REFUSAL	0
ADMISSION	(AII)
FIN_YR	(All)
GROUP_AGE1	Elderly




Count of IBID_MAIN_ID	Injury_Grp								
TRNID_YR	Accelerant	Contact	Fire	HWSystem	Other	Spill	(blank)	Grand	l Total
	2003	39	29	42	31	67	47	7	262
	2004	32	29	55	38	56	55	10	275
	2005	47	30	65	43	60	73	3	321
	2006	57	33	69	62	67	117	1	406
	2007	84	56	93	81	90	148		552
	2008	85	69	94	90	78	192		608
	2009	74	74	91	102	90	181		612
	2010	99	109	101	95	126	250		780
	2011	103	94	119	114	121	242	1	794
	2012	131	118	105	134	142	286		916
	2013	141	158	115	119	210	379		1122
	2014	137	129	111	144	224	373		1118
	2015	83	85	58	95	156	250		727
Grand Total		1112	1013	1118	1148	1487	2593	22	8493

IBID_Yrs Inc BURN Yes ACUTE_INJURY 1 REFUSAL 0 **ADMISSION** (AII) TRNID_YR (Multiple Items) FIN_YR (All) GROUP_AGE1 Elderly




Count of IBID_MAIN_ID	Injury_Grp								
MTH	Accelerant	Contact	Fire	HWSystem	Other	Spill	(blank)	Grand	Total
	1	93	94	102	141	120	207	4	761
	2	79	95	104	131	118	207	3	737
	3	106	91	108	123	162	241	2	833
	4	106	79	113	108	135	217	3	761
	5	92	69	92	104	136	230		723
	6	104	83	78	76	160	237	2	740
	7	97	80	97	70	124	224	2	694
	8	105	71	64	55	101	205	2	603
	9	89	72	82	53	88	193	2	579
	10	80	89	80	73	108	209		639
	11	81	64	80	88	106	190	2	611
	12	80	126	118	126	129	233		812
Grand Total		1112	1013	1118	1148	1487	2593	22	8493

IBID_Yrs Inc BURN Yes ACUTE_INJURY 1 REFUSAL 0 **ADMISSION** (AII) TRNID_YR (Multiple Items) FIN_YR (All) GROUP_AGE1 Elderly



Count of IBID_MAIN_ID	Injury_Grp								
INJURY_DAY	Accelerant	Contact	Fire	HWSystem	Other	Spill	(blank)	Grand	Total
Mon		132	127	158	174	206	366	2	1165
Wed		159	120	138	149	192	353	1	1112
Fri		185	151	158	157	225	361	4	1241
Sat		173	158	166	149	205	379	3	1233
Sun		132	171	136	200	199	390	6	1234
Thurs		145	119	150	150	210	372	2	1148
Tues		130	138	144	156	218	323	4	1113
Wednesday		8	2	12	1	2	5		30
Monday		10	5	7	2	8	8		40
Saturday		11	5	14	3	6	3		42
Tuesday		5	3	11	2	6	8		35
Friday		5	4	5	2	3	10		29
Sunday		8	5	11	2	5	7		38
Thursday		9	5	8	1	2	8		33
Grand Total		1112	1013	1118	1148	1487	2593	22	8493

IBID_Yrs Inc BURN Yes ACUTE_INJURY 1 REFUSAL 0 **ADMISSION** (AII) TRNID_YR (Multiple Items) FIN_YR (All) GROUP_AGE1 Elderly



Count of IBID_MAIN_ID	Injury_Grp								
InjTm_Grp	Accelerant	Contact	Fire	HWSystem	Other	Spill	(blank)	Grand	Total
a_6-9am		87	50	123	182	123	280		845
b_9-12am		198	145	188	141	290	386	3	1351
c_12-3pm		201	126	191	91	230	330	2	1171
d_3-6pm		198	252	233	119	210	500	3	1515
e_6-9pm		137	146	142	140	118	364	1	1048
f_9-12pm		55	42	48	73	73	117		408
g_12-3am		67	32	48	80	60	79		366
h_12-3am		46	15	31	45	26	61		224
Grand Total		989	808	1004	871	1130	2117	9	6928

IBID_Yrs	Inc
BURN	Yes
ACUTE_INJURY	1
REFUSAL	0
ADMISSION	(All)
TRNID_YR	(All)
FIN_YR	(All)
GROUP_AGE1	Elderly



Count of IBID_MAIN_ID	Commissioning::OD_	NW				
InjTm_Grp	Midlands	North	S.East	S.West	Grand	Total
a_6-9am		131	269	304	141	845
b_9-12am		194	491	439	227	1351
c_12-3pm		170	437	356	208	1171
d_3-6pm		164	598	494	259	1515
e_6-9pm		125	389	343	191	1048
f_9-12pm		42	156	149	61	408
g_12-3am		50	118	104	94	366
h_12-3am		37	61	82	44	224
Grand Total		913	2519	2271	1225	6928