international Burn Injury Database

incorporating the UK

National Burn Injury Database (NBID)

Prevention Report

covering

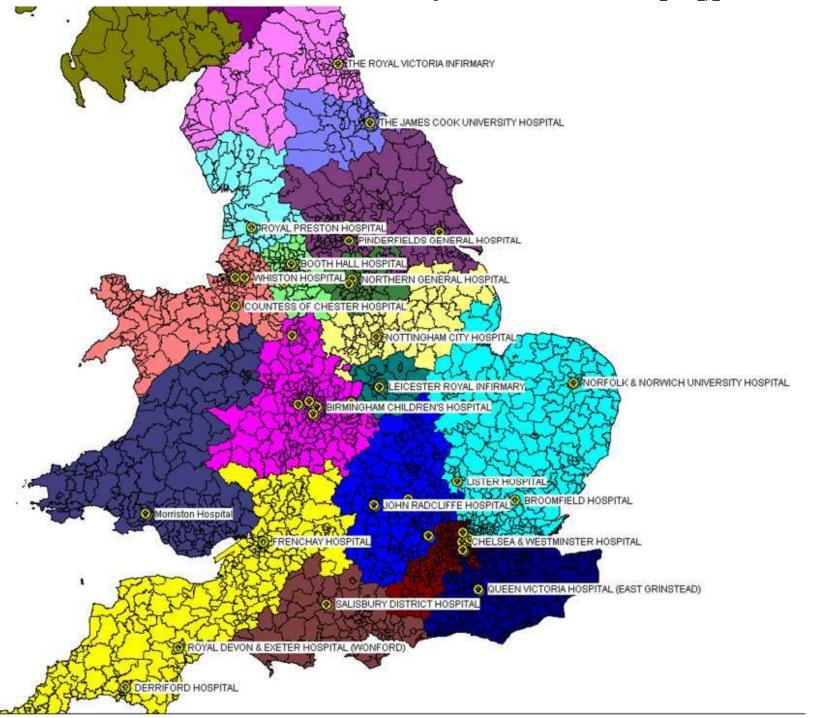
_Child

2010 to 2014 inc



Figure	P1		Map of Burn Service catchment areas	Facility (BF). There are likely to remain a number of Plastic Surgery Units (PSU) and District Ger Hospitals (DGH) offering some form of in-patient burn care.
Figure	P2	_Child	Where people get injured related to Region of England and Wales (E&W)	Summated figures from the database for 2003 to date for acute injury seen in burn services.
Figure	Р3	_Child	Living Space where people get injured related to Region of E&W	
Figure	P4	_Child	What Activity people are involved in when they get injured in the Regions of E&W	
Figure	P5	_Child	Types of burn injury occuring	
Figure	Р6	_Child	Commonest Sources of injury in E&W	Broken down by Injury Severity Threshold levels: BC (Burn Centre-most severe), BU (Burn Unit severe) and BF (Burn Facility-moderate)
Figure	P7	_Child	Average Cost for the Commonest Sources of injury in E&W	Broken down by Injury Severity Threshold levels: BC (Burn Centre-most severe), BU (Burn Unit severe) and BF (Burn Facility-moderate). Based on the Manchester adult Patient Level Costing
Figure	P8	_Child	Injury numbers year on year by Age Group	The rise in numbers reflects the increase in cases being reported to iBID, and not necessarily a in incidence.
Figure	Р9	_Child	Injury numbers year on year by Region of E&W	
Figure	P10	_Child	Injury numbers year on year by Injury Type	
Figure	P11	_Child	Injury numbers per month of the year by Injury Type	
Figure	P12	_Child	Injury numbers by day of the week by Injury Type	
Figure	P13	_Child	Injury numbers by time of the day by Injury Type	

This covers only England and Wales at present. Designation of burn services will not conclude in the forseeable future. After that each service will be a Burn Centre (BC), Burn Unit (BU) or Burn Facility (BF). There are likely to remain a number of Plastic Surgery Units (PSU) and District General Hospitals (DGH) offering some form of in-patient burn care.



IBID_Yrs Inc BURN Yes ACUTE_INJURY 1 REFUSAL 0 **ADMISSION** (All) TRNID_YR (Multiple Items) FIN_YR (AII) GROUP_AGE1 _Child

Count of IBID_MAIN_ID	Commissioning::OD_NW				
LOCALITY	Midlands	North	S.East	S.West C	Grand Total
01 Own Home	3005	8350	5704	4689	21748
02 Other Private Dwelling	337	971	533	578	2419
03 Office Place Of Work	2	3	6	2	13
04 Industrial Place Of Work	6	15	11	5	37
05 School / College	30	144	58	91	323
06 RTA	14	20	4	4	42
07 Motor Vehicle - Not RTA	24	87	53	58	222
08 Other Transport	4	17	10	12	43
09 Camping / Caravan / Boat	48	107	90	167	412
10 Hotel / Restaurant / Disco	68	205	137	177	587
11 Nursing Home	2	1			3
12 Residential Home	1	7	2	4	14
13 Hospital / Hospice	11	14	10	14	49
14 Open Space	82	352	179	181	794
15 Farm	5	11	12	8	36
16 Mine Or Quarry	1				1
17 Prison		2	2	3	7
18 Beach	2	28	15	32	77
19 Sports area		9	9	3	21
20 Street or Roadway	2	15	4	4	25
21 Trade or Service area	1	8	7	3	19
22 Industrial or Construction area		1			1
98 Other	36	118	111	128	393
99 Unknown	22	70	175	73	340
(blank)	7	147	1311	233	1698
Grand Total	3710	10702	8443	6469	29324

IBID_Yrs Inc BURN Yes ACUTE_INJURY 1 REFUSAL 0 **ADMISSION** (All) TRNID_YR (Multiple Items) FIN_YR (AII) GROUP_AGE1 _Child

Count of IBID_MAIN_ID	Commissioning::OD_	NW				
LIVINGSPACE	Midlands	North	S.East	S.West	Gran	d Total
01 Kitchen		1573	4225	3063	2725	11586
02 Bathroom		240	472	383	227	1322
03 Bedroom		378	1238	544	523	2683
04 Living Room		931	2397	1314	1227	5869
05 Hall		37	94	84	64	279
06 Garage / Carport		14	24	16	15	69
07 Outhouse		8	8	14	8	38
08 Garden / Yard		162	415	301	337	1215
09 Verandah / Balcony		4	12	3	1	20
10 Drive		1	8	3	8	20
11 Shed or outhouse			1	1	2	4
12 Tent		1	5	4	11	21
97 Not applicable		25	268	96	53	442
98 Other		256	700	552	656	2164
99 Unknown		68	448	736	298	1550
(blank)		12	387	1329	314	2042
Grand Total		3710	10702	8443	6469	29324

IBID_Yrs Inc BURN Yes ACUTE_INJURY 1 REFUSAL 0 **ADMISSION** (All) TRNID_YR (Multiple Items) FIN_YR (All) GROUP_AGE1 _Child

Count of IBID_MAIN_ID	Commissioning::OD_NW					
ACTIVITY	Midlands	North	S.East	S.West	Gran	d Total
01 Transport		50	34	30	12	126
02 Employment		4	30	13	2	49
03 Housework		39	76	53	23	191
04 Washing / Bathing		128	285	258	96	767
05 Food Preparation		308	975	836	605	2724
06 Sleep / Rest		73	366	90	21	550
07 Child Play / Exploration		2479	7258	4518	4330	18585
08 Houshold DIY		9	23	19	13	64
09 Vehicle DIY		3	10	5	1	19
10 Hobby		9	16	18	22	65
11 Sport		8	9	13	3	33
12 Amusement / Entertainment		58	79	129	111	377
13 Socialising / Eating / Drinking		44	130	152	80	406
14 Argument / Fight		5	15	13	4	37
97 No Specific Activity		306	577	400	219	1502
98 Other		117	441	335	629	1522
99 Unknown		62	171	250	70	553
(blank)		8	207	1311	228	1754
Grand Total		3710	10702	8443	6469	29324

IBID_Yrs Inc BURN Yes ACUTE_INJURY 1 REFUSAL 0 (All) **ADMISSION** (Multiple Items) TRNID_YR (All) FIN_YR GROUP_AGE1 _Child

last 5 complete calender years

Figure P5

Count of IBID_MAIN_ID	AGE_GRPV1					
Injury_Grp	_0-2yrs	_2-4yrs	_5-14	lyrs 15-19	yrs G	Grand Total
Accelerant		99	177	775	160	1211
Contact	3	350	2698	1327	129	7504
Fire		70	129	365	78	642
HWSystem	1	.283	494	237	6	2020
Other	1	.169	805	1024	117	3115
Spill	8	800	3102	2755	164	14821
(blank)		7	2	2		11
Grand Total	14	778	7407	6485	654	29324

IBID_Yrs Inc BURN Yes ACUTE_INJURY 1 REFUSAL 0 **ADMISSION** (All) TRNID_YR (Multiple Items) FIN_YR (All) GROUP_AGE1 _Child

Count of IBID_MAIN_ID		BCUK10							
Injury_Grp	SOURCEOFINJURY	ВС	ВU	BF	DnK	sBF	minor	Grand	d Total
Accelerant	D02 Fireworks			11	47	8	7	155	228
	D04 Cigarette Lighter		4	31	53	13	3	100	204
	C09 Other Ignition		2	27	53	6	2	90	180
	D09 Other Inflammable		1	20	45	7	4	88	165
	CO2 Petrol Ignition		7	26	41	1	3	45	123
	D05 Candle		2	11	23	1		46	83
	C06.1 Pressurised spray canister ignition			5	22	4		39	70
	D03 Smoking materials			8	11	4	1	25	49
	D01 Matches		2	10	10	1		12	35
	C04 LPG (Propane) Ignition			2	6	2		23	33
	C06 Barbeque Lighter Fuel Ignition			4	6			5	15
	C03 Paraffin Ignition		1	5				3	9
	C05 White Spirit / Turpentine Ignition			3	3			2	8
	C07 Welding torch				1			4	5
	C06.2 Hair Treatment ignition						1	2	3
	C01 Fat (Burning)							1	1
Contact	F07 Iron / Clothes Press			13	372	70	29	1431	1915
	A03 Electric Hob			15	109	62	37	1369	1592
	F07.1 Hair Straighteners		6	3	110	15	2	602	738
	B09 Other Heater			3	50	15	63	306	437
	A05 Oven			5	35	20	10	347	417
	A08 Barbecue		1	9	58	5	9	296	378
	E02 Fat (Non Burning)		5	45	92	11	3	220	376
	F06 Hot Engine Part / Exhaust		1	6	129	11	3	132	282
	B05 Gas Fire			2	22	9	3	185	221
	A05.1 Oven Door			1	22	3	1	176	203
	B03 Electric Heater			5	29	5	3	118	160
	B02 Solid Fuel Heater			2	25	3		122	152
	A09 Other Cooker			2	10	3	10	85	110

	E03 Plastic Molten			33	2	1	58	94
	A06 Grill			11	3		77	91
	A02 Gas Hob			7	2	3	57	69
	E09 Other Molten		1	13	7	3	44	68
	E01 Metal Molten		1	2	3		56	62
	B04 Coal effect fire			5	3	2	32	42
	B01 Open Coal Fire			11	1		28	40
	A07 Camping Stove				1		17	18
	A01 Solid Fuel Cooker			2		1	13	16
	E04 Syrup (Non Burning)		1	4			5	10
	E05 Bitumen			2		1	2	5
	B08 Camping Heater				1		2	3
	A04 LPG (Propane) Cooker						2	2
	F05.1 Fire Walking			1			1	2
	E06 Lava				1			1
Fire	F04 Garden Or Bonfire	1	36	87	7	8	166	305
	B05 Gas Fire	6	55	21	2	1	17	102
	A02 Gas Hob	3	19	17	1		24	64
	A08 Barbecue	1	11	10	1		10	33
	B01 Open Coal Fire		10	5	4		7	26
	F03 Building On Fire	5	7	6	1		6	25
	F05 Uncontained External Fire		1	6			13	20
	C01 Fat (Burning)		2	7	1		6	16
	B09 Other Heater		1	3	2		5	11
	A07 Camping Stove		3	2			2	7
	B04 Coal effect fire	1	2	1			2	6
	B03 Electric Heater	1	1	3	1			6
	B02 Solid Fuel Heater			1	1		3	5
	B07 LPG (Propane) Heater		2		1		1	4
	A05 Oven		1				2	3
	B06 Paraffin Heater	1	1				1	3
	A09 Other Cooker			1	1			2
	A06 Grill			1		1		2
	A03 Electric Hob		1					1
	A01 Solid Fuel Cooker		1					1
HWSystem	F01 Central Heating Radiator		17	129	21	16	640	823
•	Q01 Bathing Immersion	32	210	187	28	9	194	660
	F02 Central Heating Pipe			25	4	5	177	211
	N06 Tap Splash/Spill	1	25	43	7	7	102	185
	Q07 Shower	5	21	35	4	3	28	96
	•	-				-	-	

HWSystem	Q02 Sink Immersion	1	10	13	1	1	19	45
Other	F09 Burn : Unknown	1	28	310	38	2	462	841
	(blank)		19	186	20	1	283	509
	U09 Other Chemical		19	320	1		13	353
	W01 Sunburn	2	43	138			115	298
	V09 Other Electrical	2	1	90	3	1	65	162
	V01 Domestic Circuit Electrocution	1		117			6	124
	U02 Alkali		10	102			1	113
	Q04 Other Steam	1	9	24	3	4	66	107
	F10 Burn from hot object (other)		1	15	2		69	87
	Q09 Scald : Unknown	1	10	34	6		36	87
	F08 Hotwater Bottle	2	8	24	2	5	28	69
	Q05 Aqueous solution		8	24	1	27	1	61
	Q03 Steam From Kettle		1	1	1		50	53
	U01 Acid		4	39				43
	B09 Other Heater	1	3	28			1	33
	S99 Friction (other)		1	24				25
	S01 Treadmill			20				20
	U04 Cement		2	12				14
	A03 Electric Hob			2			10	12
	W09 Other Radiation		1	4	1		4	10
	R99 Cold burn (other)			9				9
	V04 Discharge Flash (No Electrocution)		2	5			1	8
	U05 Petroleum Product	2	1	4			1	8
	V02 High Tension Circuit Electrocution		3	4				7
	Q06 Vehicle Radiator		1	1			5	7
	P10 Pan handle			1		1	4	6
	A02 Gas Hob			3			1	4
	A05 Oven			2			1	3
	W02 Sunlamp			1			2	3
	A09 Other Cooker		1	2				3
	A06 Grill		1	2				3
	B03 Electric Heater			2		1		3
	A07 Camping Stove			2			1	3
	U03 Hydrofluoric Acid			3				3
	Z09 Other Skin Disease		3	_				3
	A08 Barbecue		J	1			1	2
	B05 Gas Fire			2			_	2
	W03 Sunbed			1			1	2
	B08 Camping Heater			-			2	2

Grand Total		155	3568	9136	885	476	15104	29324
(blank)	(blank)						11	11
	P07 Custard		1	4	2		12	19
	C01 Fat (Burning)	1	15	15	2	1	28	62
	P03 Coffee Pot		21	23	2	1	34	81
	P08 Microwaved Substance		9	38	4	4	103	158
	N02 Kettle Flex Pull Spill	5	75	74	2	1	69	226
	P01 Tea Pot	1	67	110	5	1	99	283
	P06 Milk		37	120	11	2	120	290
	N04 Hot Water Bottle Spill	4	61	116	9	6	95	291
	N07 Feeding Bottle Warmer		52	130	3	3	169	357
	P09 Other Hot Food	2	36	137	23	13	356	567
	P05 Soups/Stews/Curries	3	67	177	12	4	331	594
	N03 Saucepan Spill	3	211	300	23	9	284	830
	NO5 Bowl Spill	5	225	414	26	8	451	1129
	N09 Other Hot Fluid	3	197	454	44	25	544	1267
	N01 Kettle Spill	9	272	471	41	19	560	1372
~p	P04 Coffee Cup	5	288	605	44	19	625	1586
Spill	P02 Tea Cup	11	1040	2303	162	61	2132	5709
	V03 Lightening Electrocution			1		•		1
	W07 Radiotherapy					1	_	1
	B02 Solid Fuel Heater			1			1	1
	W04 Gamma Radiation			1				1
	Z07 Skin Tattoo or Dye reaction			1	1			1
	B06 Paraffin Heater			1	1			1
	A01 Solid Fuel Cooker Z01 Ophthalmic Injury Only			1			1	1
	B01 Open Coal Fire						1	1
	R01 Frostbite			1			1	1
	Z05 Scalded Skin Syndrome			1				1
	R02 Cryotherapy			2				2
	DO2 Cruetherany			า				2

IBID_Yrs Inc BURN Yes ACUTE_INJURY 1 REFUSAL 0 (All) **ADMISSION** (Multiple Items) TRNID_YR FIN_YR (All) GROUP_AGE1 _Child

Average of N_PLC2		BCUK1	.0						
Injury_Grp	SOURCEOFINJURY	ВС	ВU	BF	•	DnK s	BF min	or	Grand Total
Accelerant	CO1 Fat (Burning)							£0	£0
	CO2 Petrol Ignition		£72,124	£10,310	£2,811	£2,316	£1,544	£1,046	£7,660
	CO3 Paraffin Ignition		£66,609	£7,014				£0	£11,298
	CO4 LPG (Propane) Ignition			£27,607	£3,120	£0		£1,108	£3,012
	C05 White Spirit / Turpentine Ignition			£12,867	£1,029			£386	£5,308
	C06 Barbeque Lighter Fuel Ignition			£8,962	£3,088			£154	£3,676
	C06.1 Pressurised spray canister ignition			£2,239	£1,307	£772		£633	£968
	C06.2 Hair Treatment ignition						£2,316	£772	£1,287
	C07 Welding torch				£0			£386	£309
	C09 Other Ignition		£51,491	£10,886	£2,053	£515	£386	£648	£3,155
	D01 Matches		£104,685	£19,311	£2,548	£0		£386	£12,360
	D02 Fireworks			£7,879	£2,177	£676	£607	£1,039	£1,577
	D03 Smoking materials			£13,609	£912	£0	£1,544	£679	£2,805
	D04 Cigarette Lighter		£178,465	£19,074	£1,457	£1,752	£386	£776	£7,274
	D05 Candle		£128,495	£11,689	£1,603	£1,544		£369	£5,313
	D09 Other Inflammable		£84,461	£16,691	£1,677	£2,813	£2,365	£556	£3,466
Contact	A01 Solid Fuel Cooker				£0		£386	£297	£265
	A02 Gas Hob				£1,875	£0	£515	£433	£571
	A03 Electric Hob			£4,530	£1,495	£716	£449	£496	£610
	A04 LPG (Propane) Cooker							£772	£772
	A05 Oven			£2,162	£2,007	£154	£386	£557	£675
	A05.1 Oven Door			£0	£1,544	£257	£772	£491	£601
	A06 Grill				£369	£1,544		£391	£426
	A07 Camping Stove					£0		£363	£343
	A08 Barbecue		£25,482	£2,446	£985	£77	£429	£423	£619
	A09 Other Cooker			£5,599	£463	£0	£386	£277	£393
	B01 Open Coal Fire				£1,562	£772		£303	£661
	B02 Solid Fuel Heater			£6,757	£695	£1,029		£215	£396


	B03 Electric Heater		£7,104	£1,917	£309	£386	£628	£1,050
	B04 Coal effect fire			£1,004	£0	£386	£869	£800
	B05 Gas Fire		£772	£2,062	£86	£386	£492	£633
	B08 Camping Heater				£0		£0	£0
	B09 Other Heater		£1,416	£880	£823	£398	£455	£515
	E01 Metal Molten		£21,616	£386	£515		£731	£1,046
	E02 Fat (Non Burning)	£81,394	£10,418	£2,673	£24,880	£1,544	£712	£4,140
	E03 Plastic Molten			£1,462	£1,544	£386	£413	£805
	E04 Syrup (Non Burning)		£6,176	£386			£0	£772
	E05 Bitumen			£1,930		£386	£1,158	£1,312
	E06 Lava				£0			£0
	E09 Other Molten		£772	£1,960	£441	£515	£281	£636
	F05.1 Fire Walking			£9,459			£772	£5,115
	F06 Hot Engine Part / Exhaust	£0	£5,663	£2,228	£421	£515	£295	£1,300
	F07 Iron / Clothes Press		£5,732	£1,619	£375	£652	£886	£1,039
	F07.1 Hair Straighteners	£257	£4,117	£816	£257	£1,930	£374	£456
Fire	A01 Solid Fuel Cooker		£18,917					£18,917
	A02 Gas Hob	£70,874	£15,751	£2,441	£4,249		£450	£8,882
	A03 Electric Hob		£14,668					£14,668
	A05 Oven		£20,844				£772	£7,463
	A06 Grill			£2,316		£386		£1,351
	A07 Camping Stove		£39,830	£386			£772	£17,401
	A08 Barbecue	£68,792	£66,321	£1,255	£0		£695	£24,782
	A09 Other Cooker			£0	£13,130			£6,565
	B01 Open Coal Fire		£16,061	£1,081	£9,361		£662	£8,004
	B02 Solid Fuel Heater			£0	£0		£1,029	£618
	B03 Electric Heater	£47,116	£3,088	£7,722	£1,544			£12,486
	B04 Coal effect fire	£78,002	£33,600	£1,544			£772	£24,715
	B05 Gas Fire	£163,884	£22,535	£2,436	£13,322	£386	£590	£22,657
	B06 Paraffin Heater	£256,297	£14,668				£772	£90,579
	B07 LPG (Propane) Heater		£1,930		£1,544		£0	£1,351
	B09 Other Heater		£24,327	£2,124	£386		£772	£3,212
	CO1 Fat (Burning)		£10,422	£1,765	£0		£2,510	£3,016
	F03 Building On Fire	£154,645	£53,870	£1,576	£1,544		£4,821	£47,610
	F04 Garden Or Bonfire	£40,539	£7,849	£2,023	£221	£531	£558	£1,959
	F05 Uncontained External Fire		£8,109	£3,227			£1,128	£2,107
HWSystem	F01 Central Heating Radiator		£5,178	£2,198	£129	£700	£585	£923
	F02 Central Heating Pipe			£927	£0	£772	£305	£384
	N06 Tap Splash/Spill	£80,253	£8,942	£7,069	£110	£993	£780	£3,757

HWSystem	Q01 Bathing Immersion	£64,172	£11,810	£2,778	£2,716	£729	£1,371	£8,184
	Q02 Sink Immersion	£142,544	£6,603	£2,970	£0	£772	£488	£5,716
	Q07 Shower	£24,798	£4,798	£1,169	£193	£386	£469	£2,924
Other	A01 Solid Fuel Cooker						£0	£0
	A02 Gas Hob			£1,029			£0	£772
	A03 Electric Hob			£3,088			£77	£579
	A05 Oven			£1,641			£772	£1,352
	A06 Grill		£5,404	£386				£2,059
	A07 Camping Stove			£772			£1,544	£1,029
	A08 Barbecue			£0			£0	£0
	A09 Other Cooker		£6,176	£386				£2,316
	B01 Open Coal Fire						£0	£0
	B02 Solid Fuel Heater						£0	£0
	B03 Electric Heater			£386		£772		£515
	B05 Gas Fire			£5,985				£5,985
	B06 Paraffin Heater				£2,316			£2,316
	B08 Camping Heater						£1,544	£1,544
	B09 Other Heater	£3,088	£15,701	£2,075			£1,544	£3,329
	F08 Hotwater Bottle	£0	£10,858	£941	£0	£772	£386	£1,799
	F09 Burn : Unknown	£1,544	£5,019	£1,059	£833	£2,316	£419	£832
	F10 Burn from hot object (other)		£0	£1,248	£0		£179	£357
	P10 Pan handle			£772		£1,544	£193	£515
	Q03 Steam From Kettle		£5,404	£3,088	£0		£232	£379
	Q04 Other Steam	£5,021	£6,049	£1,753	£0	£386	£597	£1,331
	Q05 Aqueous solution		£2,123	£1,013	£386	£429	£772	£886
	Q06 Vehicle Radiator		£772	£0			£0	£110
	Q09 Scald : Unknown	£30,509	£5,753	£1,919	£1,029		£815	£2,170
	R01 Frostbite			£772				£772
	R02 Cryotherapy			£386				£386
	R99 Cold burn (other)			£86				£86
	S01 Treadmill			£1,264				£1,264
	S99 Friction (other)		£2,316	£1,118				£1,166
	U01 Acid		£3,669	£1,273				£1,496
	U02 Alkali		£6,718	£1,578			£0	£2,019
	U03 Hydrofluoric Acid			£0				£0
	U04 Cement		£1,158	£1,576				£1,517
	U05 Petroleum Product	£78,715	£10,425	£1,158			£0	£21,561
	U09 Other Chemical		£4,809	£1,123	£772		£1,336	£1,328
	V01 Domestic Circuit Electrocution	£1,544		£1,038			£257	£1,004

Figure P7

Grand Total		£59,293	£6,869	£1,680	£1,615	£688	£600	£2,041
(blank)	(blank)						£1,088	£1,088
	P09 Other Hot Food	£14,282	£5,008	£1,530	£890	£534	£528	£1,118
	P08 Microwaved Substance		£3,990	£1,265	£386	£386	£397	£810
	P07 Custard		£6,948	£386	£0		£515	£772
	P06 Milk		£7,474	£1,600	£281	£1,737	£640	£1,903
	P05 Soups/Stews/Curries	£22,398	£6,627	£1,784	£869	£1,062	£508	£1,700
	P04 Coffee Cup	£15,835	£4,276	£1,457	£737	£427	£594	£1,642
	P03 Coffee Pot		£4,156	£722	£3,283	£386	£454	£1,559
	PO2 Tea Cup	£5,616	£4,914	£1,843	£1,449	£892	£708	£1,965
	P01 Tea Pot	£4,249	£5,094	£1,697	£309	£1,544	£538	£2,080
	N09 Other Hot Fluid	£34,786	£5,400	£1,690	£597	£432	£549	£1,792
	N07 Feeding Bottle Warmer		£4,485	£1,811	£772	£386	£674	£1,642
	N05 Bowl Spill	£14,523	£5,230	£1,525	£1,099	£1,255	£594	£1,937
	N04 Hot Water Bottle Spill	£18,506	£5,874	£1,155	£2,445	£1,673	£662	£2,272
	N03 Saucepan Spill	£20,851	£6,531	£1,805	£13,997	£600	£676	£3,013
	N02 Kettle Flex Pull Spill	£15,757	£8,007	£2,379	£772	£386	£862	£4,056
	N01 Kettle Spill	£42,333	£5,901	£1,687	£876	£1,575	£582	£2,312
Spill	CO1 Fat (Burning)	£26,260	£6,820	£2,599	£386	£3,283	£634	£3,054
	(blank)		£7,640	£1,182	£734	£386	£356	£945
	Z09 Other Skin Disease		£2,059					£2,059
	Z07 Skin Tattoo or Dye reaction			£0				£0
	Z05 Scalded Skin Syndrome			£3,088				£3,088
	Z01 Ophthalmic Injury Only			£5,404				£5,404
	W09 Other Radiation		£772	£3,667	£5,793		£1,351	£2,664
	W07 Radiotherapy					£772		£772
	W04 Gamma Radiation			£0			•	£0
	W03 Sunbed			£1,544			£1,544	£1,544
	W02 Sunlamp	-, -	, -	£772			£0	£257
	W01 Sunburn	£6,179	£1,275	£667	,		£383	£682
	V09 Other Electrical	£352,534	£0	£1,261	£1,029	£772	£214	£5,163
	V04 Discharge Flash (No Electrocution)		£21,787	£926			£1,544	£6,219
	V03 Lightening Electrocution		-, -	£0				£0
	V02 High Tension Circuit Electrocution		£29,218	£18,919				£23,333

IBID_Yrs	Inc
BURN	Yes
ACUTE_INJURY	1
REFUSAL	0
ADMISSION	(All)
FIN_YR	(All)
GROUP_AGE1	_Child




Count of IBID_MAIN_ID	AGE_GRPV1					
TRNID_YR	_0-2yrs	_2-4yrs	_5-14yrs	15-19yrs	Grand	l Total
	2003	754	354	372	38	1518
	2004	715	317	320	42	1394
	2005	839	353	443	50	1685
	2006	1047	471	534	71	2123
	2007	1669	748	744	98	3259
	2008	1931	837	772	81	3621
	2009	2162	1076	919	104	4261
	2010	2409	1269	1097	138	4913
	2011	2795	1322	1205	131	5453
	2012	2840	1387	1159	95	5481
	2013	3243	1605	1442	136	6426
	2014	3491	1824	1582	154	7051
	2015	1915	1046	927	88	3976
Grand Total		25810	12609	11516	1226	51161

IBID_Yrs	Inc
BURN	Yes
ACUTE_INJURY	1
REFUSAL	0
ADMISSION	(AII)
FIN_YR	(AII)
GROUP_AGE1	_Child



Count of IBID_MAIN_ID	Commissioning::OD_	NW				
TRNID_YR	Midlands	North	S.East	S.West	Grand	l Total
	2003	201	721	448	148	1518
	2004	199	718	302	175	1394
	2005	264	825	396	200	1685
	2006	303	1010	570	240	2123
	2007	304	1270	915	770	3259
	2008	388	1394	1006	833	3621
	2009	574	1547	1175	965	4261
	2010	843	1598	1420	1052	4913
	2011	897	1946	1480	1130	5453
	2012	718	2038	1445	1280	5481
	2013	590	2412	1922	1502	6426
	2014	662	2708	2176	1505	7051
	2015	163	1604	1327	882	3976
Grand Total		6106	19791	14582	10682	51161

IBID_Yrs	Inc
BURN	Yes
ACUTE_INJURY	1
REFUSAL	0
ADMISSION	(All)
FIN_YR	(AII)
GROUP_AGE1	_Child



Count of IBID_MAIN_ID	Injury_Grp								
TRNID_YR	Accelerant	Contact	Fire	HWSystem	Other	Spill	(blank)	Grand	d Total
	2003	143	170	74	199	279	610	43	1518
	2004	113	157	73	153	221	605	72	1394
	2005	147	272	79	180	167	823	17	1685
	2006	191	377	80	189	226	1038	22	2123
	2007	206	605	146	285	365	1647	5	3259
	2008	210	767	115	314	331	1884		3621
	2009	203	990	157	321	452	2135	3	4261
	2010	202	1113	171	372	552	2498	5	4913
	2011	253	1338	153	380	572	2753	4	5453
	2012	205	1359	112	422	585	2796	2	5481
	2013	265	1749	108	421	681	3202		6426
	2014	286	1945	98	425	725	3572		7051
	2015	141	1085	52	236	508	1953	1	3976
Grand Total		2565	11927	1418	3897	5664	25516	174	51161

IBID_Yrs Inc BURN Yes ACUTE_INJURY 1 REFUSAL 0 **ADMISSION** (All) TRNID_YR (Multiple Items) FIN_YR (AII) GROUP_AGE1 Child



Count of IBID_MAIN_ID	Injury_Grp								
МТН	Accelerant	Contact	Fire	HWSystem	Other	Spill	(blank)	Grand	d Total
	1	162	795	83	429	342	2126	19	3956
	2	123	858	101	429	404	2011	14	3940
	3	156	942	109	396	456	2209	14	4282
	4	192	999	149	336	482	2263	10	4431
	5	209	1085	156	319	592	2262	13	4636
	6	274	1250	106	248	609	2175	17	4679
	7	247	1352	125	205	701	2203	15	4848
	8	221	1151	150	229	540	2087	13	4391
	9	173	956	95	235	420	1846	13	3738
	10	235	902	84	330	405	2104	18	4078
	11	443	815	179	346	372	2117	15	4287
	12	130	822	81	395	341	2113	13	3895
Grand Total		2565	11927	1418	3897	5664	25516	174	51161

IBID_Yrs Inc BURN Yes ACUTE_INJURY 1 REFUSAL 0 **ADMISSION** (All) TRNID_YR (Multiple Items) FIN_YR (AII) GROUP_AGE1 Child



Count of IBID_MAIN_ID	Injury_Grp								
INJURY_DAY	Accelerant	Contact	Fire	HWSystem	Other	Spill	(blank)	Grand	d Total
Mon		300	1480	187	567	724	3316	17	6591
Wed		307	1488	154	519	677	3414	34	6593
Fri		341	1583	191	518	751	3389	25	6798
Sat		542	1949	287	555	951	4021	33	8338
Sun		416	2035	261	596	861	4305	22	8496
Thurs		275	1441	137	507	753	3218	21	6352
Tues		281	1504	131	499	728	3347	22	6512
Wednesday		10	63	4	24	33	69		203
Monday		11	51	17	17	33	83		212
Saturday		26	71	13	18	36	76		240
Tuesday		15	59	4	17	28	56		179
Friday		11	70	13	14	31	73		212
Sunday		25	82	13	25	30	72		247
Thursday		5	51	6	21	28	77		188
Grand Total		2565	11927	1418	3897	5664	25516	174	51161

IBID_Yrs Inc BURN Yes ACUTE_INJURY 1 REFUSAL 0 **ADMISSION** (All) TRNID_YR (Multiple Items) FIN_YR (AII) _Child GROUP_AGE1



Count of IBID_MAIN_ID	Injury_Grp								
InjTm_Grp	Accelerant	Contact	Fire	HWSystem	Other	Spill	(blank)	Grand	d Total
a_6-9am		127	1269	65	491	473	3262	11	5698
b_9-12am		270	2230	153	539	1026	4327	21	8566
c_12-3pm		346	1718	218	407	889	3691	15	7284
d_3-6pm		659	3470	381	999	1208	5869	17	12603
e_6-9pm		679	1955	331	889	855	4838	16	9563
f_9-12pm		129	213	72	111	170	1131	6	1832
g_12-3am		70	105	54	59	87	341	6	722
h_12-3am		24	55	34	45	47	297	2	504
Grand Total		2304	11015	1308	3540	4755	23756	94	46772

IB	ID_Yrs	Inc
В	JRN	Yes
A	CUTE_INJURY	1
RE	FUSAL	0
ΑI	OMISSION	(AII)
TF	RNID_YR	(AII)
FI	N_YR	(AII)
GI	ROUP_AGE1	_Child



Count of IBID_MAIN_ID	Commissioning::OD_	NW				
InjTm_Grp	Midlands	North	S.East	S.West	Grand	d Total
a_6-9am		665	1959	1679	1395	5698
b_9-12am		1026	3367	2432	1741	8566
c_12-3pm		875	2728	2056	1625	7284
d_3-6pm		1409	4625	3522	3047	12603
e_6-9pm		1228	3735	2644	1956	9563
f_9-12pm		263	731	570	268	1832
g_12-3am		73	298	169	182	722
h_12-3am		61	172	159	112	504
Grand Total		5600	17615	13231	10326	46772