international Burn Injury Database

incorporating the UK

National Burn Injury Database (NBID)

Prevention Report

covering

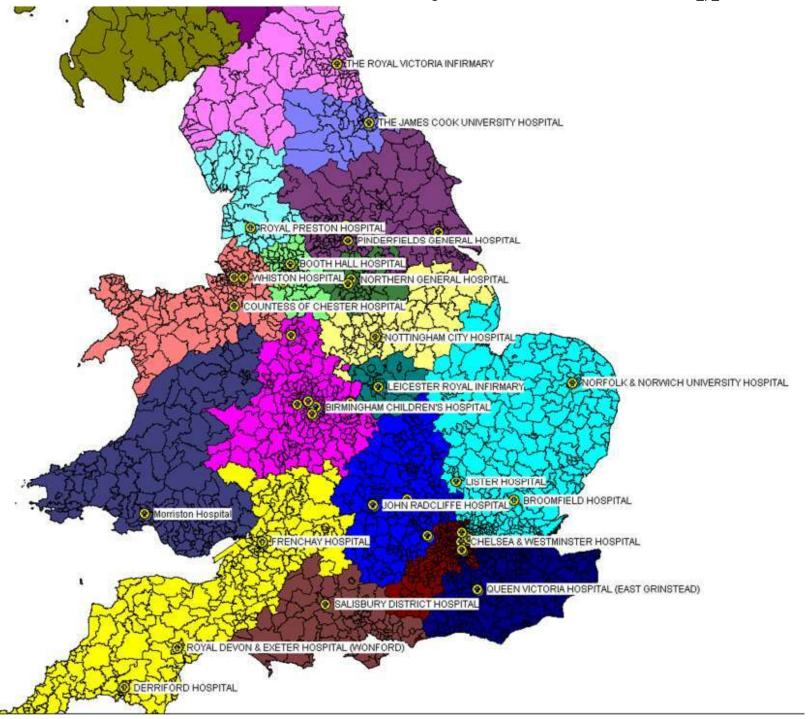
Adult

2010 to 2014 inc



Figure	P1		Map of Burn Service catchment areas	This covers only England and Wales at present. Designation of burn services will not conclude in the forseeable future. After that each service will be a Burn Centre (BC), Burn Unit (BU) or Burn Facility (BF). There are likely to remain a number of Plastic Surgery Units (PSU) and District General Hospitals (DGH) offering some form of in-patient burn care.
Figure	P2	Adult	Where people get injured related to Region of England and Wales (E&W)	Summated figures from the database for 2003 to date for acute injury seen in burn services.
Figure	Р3	Adult	Living Space where people get injured related to Region of E&W	
Figure	P4	Adult	What Activity people are involved in when they get injured in the Regions of E&W	
Figure	P5	Adult	Types of burn injury occuring	
Figure	Р6	Adult	Commonest Sources of injury in E&W	Broken down by Injury Severity Threshold levels: BC (Burn Centre-most severe), BU (Burn Unit-severe) and BF (Burn Facility-moderate)
Figure	Р7	Adult	Average Cost for the Commonest Sources of injury in E&W	Broken down by Injury Severity Threshold levels: BC (Burn Centre-most severe), BU (Burn Unit-severe) and BF (Burn Facility-moderate). Based on the Manchester adult Patient Level Costing
Figure	Р8	Adult	Injury numbers year on year by Age Group	The rise in numbers reflects the increase in cases being reported to iBID, and not necessarily a rise in incidence.
Figure	Р9	Adult	Injury numbers year on year by Region of E&W	
Figure	P10	Adult	Injury numbers year on year by Injury Type	
Figure	P11	Adult	Injury numbers per month of the year by Injury Type	
Figure	P12	Adult	Injury numbers by day of the week by Injury Type	
Figure	P13	Adult	Injury numbers by time of the day by Injury Type	





IBID_Yrs Inc BURN Yes ACUTE_INJURY 1 REFUSAL 0 **ADMISSION** (All) TRNID_YR (Multiple Items) FIN_YR (All) GROUP_AGE1 Adult

Count of IBID_MAIN_ID	Commissioning::OD_NW				
LOCALITY	Midlands	North	S.East	S.West	Grand Total
01 Own Home	2319	5831	4143	2041	14334
02 Other Private Dwelling	309	713	575	271	1868
03 Office Place Of Work	60	177	233	32	502
04 Industrial Place Of Work	685	2080	1024	703	4492
05 School / College	49	95	70	50	264
06 RTA	43	53	46	13	155
07 Motor Vehicle - Not RTA	112	281	165	106	664
08 Other Transport	15	25	25	9	74
09 Camping / Caravan / Boat	53	135	105	71	364
10 Hotel / Restaurant / Disco	184	408	280	144	1016
11 Nursing Home	4	14	13	4	35
12 Residential Home	20	35	35	12	102
13 Hospital / Hospice	80	129	85	43	337
14 Open Space	200	570	404	200	1374
15 Farm	12	36	23	31	102
16 Mine Or Quarry		1		1	2
17 Prison	42	37	36	17	132
18 Beach	6	44	11	19	80
19 Sports area	1	. 6	6	1	14
20 Street or Roadway	12	. 39	21	23	95
21 Trade or Service area	3	31	3	14	51
22 Industrial or Construction area	11	23	15	7	56
98 Other	123	298	253	81	755
99 Unknown	96	267	411	138	912
(blank)	g	215	1341	335	1900
Grand Total	4448	11543	9323	4366	29680

IBID_Yrs Inc BURN Yes ACUTE_INJURY 1 REFUSAL 0 **ADMISSION** (All) TRNID_YR (Multiple Items) FIN_YR (AII) GROUP_AGE1 Adult

Count of IBID_MAIN_ID	Commissioning::OD_N	NW				
LIVINGSPACE	Midlands	North	S.East	S.West	Grand	d Total
01 Kitchen		1432	3712	2791	1383	9318
02 Bathroom		129	291	277	105	802
03 Bedroom		213	523	454	177	1367
04 Living Room		345	726	470	201	1742
05 Hall		46	58	62	21	187
06 Garage / Carport		104	171	213	70	558
07 Outhouse		41	28	93	30	192
08 Garden / Yard		635	1155	950	609	3349
09 Verandah / Balcony		5	4	15		24
10 Drive		8	19	9	14	50
11 Shed or outhouse		2	12	13	26	53
12 Tent		1	15	11	5	32
97 Not applicable		177	1413	287	249	2126
98 Other		1052	1599	1269	447	4367
99 Unknown		247	708	894	367	2216
(blank)		11	1109	1515	662	3297
Grand Total		4448	11543	9323	4366	29680

IBID_Yrs Inc BURN Yes ACUTE_INJURY 1 REFUSAL 0 **ADMISSION** (All) TRNID_YR (Multiple Items) FIN_YR (AII) GROUP_AGE1 Adult

Count of IBID_MAIN_ID	Commissioning::OD_NW					
ACTIVITY	Midlands	North	9	.East	S.West (Grand Total
01 Transport		57	108	117	60	342
02 Employment	1:	124	2786	1544	926	6380
03 Housework		218	301	353	120	992
04 Washing / Bathing		73	203	263	77	616
05 Food Preparation	9	932	3015	2245	1035	7227
06 Sleep / Rest	:	163	365	314	89	931
07 Child Play / Exploration		17	18	20	15	70
08 Houshold DIY	:	343	589	454	232	1618
09 Vehicle DIY		76	201	163	69	509
10 Hobby		28	81	97	33	239
11 Sport		9	25	26	9	69
12 Amusement / Entertainment	;	130	236	261	152	779
13 Socialising / Eating / Drinking	:	149	665	344	233	1391
14 Argument / Fight		76	108	94	20	298
15 Civil unrest		1				1
16 Armed conflict			1	1		2
97 No Specific Activity	:	325	894	379	225	1823
98 Other	!	596	1485	844	598	3523
99 Unknown		125	253	433	142	953
(blank)		6	209	1371	331	1917
Grand Total	44	148	11543	9323	4366	29680

IBID_Yrs Inc BURN Yes ACUTE_INJURY 1 REFUSAL 0 ADMISSION (All) (Multiple Items) TRNID_YR FIN_YR (All) GROUP_AGE1 Adult

Count of IBID_MAIN_ID	AGE_GRPV1							
Injury_Grp	15-19yrs	20-24yrs	25-34yrs	35-44yrs	45-54yrs	55-64yrs	Gran	d Total
Accelerant		585	793	1268	1054	1037	519	5256
Contact		572	836	1312	1009	892	393	5014
Fire		307	400	706	655	547	304	2919
HWSystem		63	100	212	216	224	144	959
Other		686	1256	2144	1726	1649	838	8299
Spill		752	1152	1797	1470	1364	682	7217
(blank)		1	1	8	2	1	3	16
Grand Total		2966	4538	7447	6132	5714	2883	29680

IBID_Yrs Inc BURN Yes ACUTE_INJURY 1 REFUSAL 0 **ADMISSION** (All) TRNID_YR (Multiple Items) FIN_YR (All) GROUP_AGE1 Adult

Count of IBID_MAIN_ID		BCUK10							
Injury_Grp	SOURCEOFINJURY	ВС	ВU	BF	DnK	sBF	minor	Gran	d Total
Accelerant	C02 Petrol Ignition		78	231	549	61	14	664	1597
	C09 Other Ignition		32	133	414	43	18	564	1204
	D04 Cigarette Lighter		6	37	252	16	6	136	453
	D09 Other Inflammable		7	42	184	10	6	187	436
	D02 Fireworks		1	3	124	21	8	258	415
	D03 Smoking materials		9	37	132	6	8	86	278
	CO4 LPG (Propane) Ignition		5	41	57	5	1	79	188
	D05 Candle		1	9	52	5	5	72	144
	C05 White Spirit / Turpentine Ignition		19	24	48	8		32	131
	C06.1 Pressurised spray canister ignition		1	2	41	6		60	110
	C06 Barbeque Lighter Fuel Ignition		1	20	38	5	1	41	106
	C07 Welding torch			4	29	5		55	93
	CO3 Paraffin Ignition		1	1	18	4	3	28	55
	D01 Matches		1	3	16	1	1	14	36
	C06.2 Hair Treatment ignition				4			3	7
	CO1 Fat (Burning)					2		1	3
Contact	E02 Fat (Non Burning)		2	25	441	91	4	1417	1980
	F06 Hot Engine Part / Exhaust			2	187	14	9	158	370
	F07 Iron / Clothes Press			4	123	12	3	147	289
	A03 Electric Hob				43	18	4	223	288
	E03 Plastic Molten			1	98	10	10	157	276
	E09 Other Molten		2	4	73	11	9	163	262
	E01 Metal Molten		2	4	141	9	10	87	253
	A05 Oven			1	50	15	2	157	225
	E05 Bitumen			5	94	4	1	92	196
	B09 Other Heater			3	87	5	10	71	176
	A08 Barbecue		1		51	3	8	74	137
	F07.1 Hair Straighteners				47	5		69	121
	A09 Other Cooker				16	5	4	75	100

	100 O III				•		=-	0.4
	A06 Grill			21	3	1	56	81
	B03 Electric Heater		1	34	_	1	13	49
	B02 Solid Fuel Heater		1	13	2	_	28	44
	B01 Open Coal Fire			8	1	1	26	36
	E04 Syrup (Non Burning)			10	4		20	34
	A02 Gas Hob			6	7		17	30
	A05.1 Oven Door		1	2		1	19	23
	B05 Gas Fire			9			9	18
	A01 Solid Fuel Cooker			1			9	10
	F05.1 Fire Walking					1	2	3
	B04 Coal effect fire			2			1	3
	B07 LPG (Propane) Heater						3	3
	B08 Camping Heater			2			1	3
	B06 Paraffin Heater						2	2
	A07 Camping Stove						1	1
	A04 LPG (Propane) Cooker						1	1
Fire	F04 Garden Or Bonfire	7	76	381	44	59	491	1058
	A02 Gas Hob	2	38	124	20	16	107	307
	CO1 Fat (Burning)	2	16	130	14	12	121	295
	F03 Building On Fire	34	61	84	13	5	50	247
	A08 Barbecue	14	23	84	15	8	61	205
	A05 Oven	2	10	28	14	5	77	136
	B09 Other Heater		12	34	8	7	47	108
	B05 Gas Fire	2	21	39	5	2	30	99
	A07 Camping Stove	1	16	40	5	3	31	96
	B01 Open Coal Fire	1	5	29	2		29	66
	F05 Uncontained External Fire	4	5	11	2		31	53
	A09 Other Cooker	2	3	11	5	1	26	48
	A04 LPG (Propane) Cooker	1	7	10	3		19	40
	B03 Electric Heater		3	13			15	31
	B07 LPG (Propane) Heater	1	4	11	2		12	30
	A06 Grill			10	1	1	11	23
	B02 Solid Fuel Heater		2	7			11	20
	B08 Camping Heater		2	6	1		7	16
	B06 Paraffin Heater		3	5			7	15
	A01 Solid Fuel Cooker	1		7	1		3	12
	A03 Electric Hob		2	2			4	8
	B04 Coal effect fire	2		3				5
	A05.1 Oven Door			1				1
HWSystem	F01 Central Heating Radiator		9	243	9	7	134	402

HWSystem	Q01 Bathing Immersion	2	39	86	6	3	49	185
,	N06 Tap Splash/Spill		3	43	5	3	91	145
	F02 Central Heating Pipe		1	50	4	3	74	132
	Q07 Shower		6	25	1	2	34	68
	Q02 Sink Immersion			13			14	27
Other	U09 Other Chemical	5	21	1209	8	2	41	1286
	F09 Burn : Unknown	18	51	539	50	9	431	1098
	U02 Alkali	1	12	781	2		10	806
	U04 Cement		10	748	1		12	771
	U01 Acid		17	564	1		5	587
	(blank)	1	14	272	48	7	210	552
	Q04 Other Steam	3	11	122	30	15	342	523
	Q06 Vehicle Radiator	1	5	88	18	8	249	369
	W01 Sunburn	1	16	143	1		183	344
	V01 Domestic Circuit Electrocution	1	6	298	3		23	331
	V09 Other Electrical	7	9	184	4	4	32	240
	V04 Discharge Flash (No Electrocution)	2	17	132	4	3	40	198
	F08 Hotwater Bottle		1	69	8	4	83	165
	Q09 Scald : Unknown		7	47	10	1	81	146
	V02 High Tension Circuit Electrocution	6	26	97	2	1	7	139
	U03 Hydrofluoric Acid		1	94			2	97
	Q03 Steam From Kettle			6	5	2	79	92
	F10 Burn from hot object (other)		1	26	4	1	51	83
	Q05 Aqueous solution		1	21	2	29	6	59
	A09 Other Cooker		1	26	6		25	58
	U05 Petroleum Product	3	7	27	2	2	17	58
	W03 Sunbed	2	4	19			20	45
	P10 Pan handle			2			26	28
	W09 Other Radiation			18	1		9	28
	S99 Friction (other)			23				23
	W06 Laser			11			12	23
	B09 Other Heater		1	10	2		9	22
	R99 Cold burn (other)			21				21
	B03 Electric Heater		1	15		1	2	19
	B05 Gas Fire		1	6			4	11
	W02 Sunlamp			5			6	11
	A05 Oven			4	2		5	11
	A03 Electric Hob			7			2	9
	A02 Gas Hob			1	2	2	1	6
	Z09 Other Skin Disease		2	3				5

Grand Total		302	1423	12837	1162	542	13414	29680
(blank)	(blank)			5		1	10	16
	P07 Custard			2			11	13
	N07 Feeding Bottle Warmer			2	2		10	14
	NO2 Kettle Flex Pull Spill		1	12	4	2	13	32
	P06 Milk			10	3		36	49
	P03 Coffee Pot			15	2		47	64
	P01 Tea Pot		1	20	5	4	42	72
	P08 Microwaved Substance		1	26	8	6	150	191
	P09 Other Hot Food		3	70	16	4	210	303
	P04 Coffee Cup		5	84	11	2	216	318
	N04 Hot Water Bottle Spill		5	149	12	11	156	333
	P05 Soups/Stews/Curries		5	95	30	1	354	485
	N05 Bowl Spill		22	196	21	12	275	526
	C01 Fat (Burning)	1	12	166	35	7	339	560
	P02 Tea Cup		6	193	40	16	560	815
	N09 Other Hot Fluid	2	32	280	56	61	549	980
- r	N03 Saucepan Spill	1	23	303	50	16	653	1046
Spill	N01 Kettle Spill		58	502	54	21	781	1416
	R02 Cryotherapy			1				1
	A01 Solid Fuel Cooker			1			_	1
	A05.1 Oven Door			-			1	1
	Z07 Skin Tattoo or Dye reaction			1			-	1
	Z02 Epidermolysis Bullosa			-			1	1
	S01 Treadmill			1			-	1
	A04 Grill			1			1	2
	A04 LPG (Propane) Cooker			3			2	3
	B06 Paraffin Heater			1			2 2	3
	V03 Lightening Electrocution A07 Camping Stove			3			2	3
	U06 Phosphorous			3				3
	W07 Radiotherapy			1			2	3
	B07 LPG (Propane) Heater			4			2	4

IBID_Yrs Inc BURN Yes ACUTE_INJURY 1 REFUSAL 0 (All) **ADMISSION** (Multiple Items) TRNID_YR FIN_YR (All) GROUP_AGE1 Adult

Average of N_PLC2		BCUK10						
Injury_Grp	SOURCEOFINJURY	ВС	BU	BF I	DnK	sBF n	minor	Grand Total
Accelerant	C01 Fat (Burning)				£386		£0	£257
	CO2 Petrol Ignition	£84,717	£23,925	£4,009	£1,981	£551	£922	£9,440
	CO3 Paraffin Ignition	£3,406	£9,653	£4,351	£4,441	£386	£1,572	£2,806
	CO4 LPG (Propane) Ignition	£179,027	£23,427	£5,053	£154	£1,544	£2,108	£12,301
	CO5 White Spirit / Turpentine Ignition	£54,457	£39,438	£6,559	£19,445		£1,578	£19,100
	C06 Barbeque Lighter Fuel Ignition	£386	£23,561	£3,539	£309	£386	£716	£6,013
	C06.1 Pressurised spray canister ignition	£0	£28,564	£1,974	£257		£1,038	£1,835
	C06.2 Hair Treatment ignition			£4,439			£0	£2,537
	C07 Welding torch		£13,802	£2,230	£0		£463	£1,563
	C09 Other Ignition	£60,624	£32,837	£4,072	£3,034	£622	£849	£7,155
	D01 Matches	£39,372	£70,949	£5,287	£0	£386	£1,213	£9,838
	D02 Fireworks	£41,746	£8,470	£1,972	£312	£917	£853	£1,315
	D03 Smoking materials	£65,935	£39,321	£6,017	£13,767	£917	£2,101	£11,198
	D04 Cigarette Lighter	£24,456	£24,250	£5,590	£3,187	£3,603	£1,019	£5,880
	D05 Candle	£31,652	£21,893	£3,196	£3,011	£2,470	£418	£3,142
	D09 Other Inflammable	£67,186	£27,455	£3,003	£540	£1,351	£799	£5,364
Contact	A01 Solid Fuel Cooker			£0			£172	£154
	A02 Gas Hob			£1,544	£0		£91	£360
	A03 Electric Hob			£2,348	£43	£386	£87	£426
	A04 LPG (Propane) Cooker						£0	£0
	A05 Oven		£5,021	£7,851	£206	£386	£379	£2,048
	A05.1 Oven Door		£9,264	£0		£1,544	£325	£738
	A06 Grill			£2,041	£2,446	£772	£55	£667
	A07 Camping Stove						£0	£0
	A08 Barbecue	£4,632		£1,752	£643	£724	£370	£943
	A09 Other Cooker			£1,050	£0	£386	£149	£295
	B01 Open Coal Fire			£2,099	£0	£386	£0	£477
	B02 Solid Fuel Heater		£772	£6,147	£0		£55	£1,869

Fire

B03 Electric Heater		£33,990	£3,741		£2,316	£178	£3,384
B04 Coal effect fire		,	£1,544		,	£0	£1,029
B05 Gas Fire			£3,045			£429	£1,737
B06 Paraffin Heater			-,-			£386	£386
B07 LPG (Propane) Heater						£0	£0
B08 Camping Heater			£1,544			£772	£1,287
B09 Other Heater		£11,582	£3,173	£695	£618	£495	£2,020
E01 Metal Molten	£62,438	£22,954	£1,893	£515	£386	£391	£2,079
E02 Fat (Non Burning)	£3,474	£16,897	£2,572	£424	£1,641	£413	£1,108
E03 Plastic Molten	,	£7,341	£1,507	£154	£386	£605	£925
E04 Syrup (Non Burning)		•	£618	£0		£77	£227
E05 Bitumen		£5,404	£1,893	£579	£1,544	£583	£1,339
E09 Other Molten	£27,064	£13,515	£1,518	£140	£729	£466	£1,157
F05.1 Fire Walking					£2,316	£0	£772
F06 Hot Engine Part / Exhaust		£104,683	£2,140	£855	£1,158	£261	£1,820
F07 Iron / Clothes Press		£21,815	£2,608	£740	£386	£84	£1,490
F07.1 Hair Straighteners			£398	£0		£123	£225
A01 Solid Fuel Cooker	£282,552		£2,095	£1,544		£515	£25,026
A02 Gas Hob	£85,601	£20,304	£4,530	£1,004	£5,272	£675	£5,476
A03 Electric Hob		£7,143	£386			£965	£2,365
A04 LPG (Propane) Cooker	£27,421	£6,398	£5,642	£8,235		£935	£4,277
A05 Oven	£73,534	£13,549	£2,978	£551	£386	£1,273	£3,483
A05.1 Oven Door			£6,176				£6,176
A06 Grill			£2,702	£0	£386	£561	£1,460
A07 Camping Stove	£23,944	£12,630	£2,707	£4,632	£772	£772	£3,997
A08 Barbecue	£61,434	£18,495	£2,746	£1,132	£676	£791	£7,740
A09 Other Cooker	£91,103	£18,915	£5,269	£695	£386	£624	£6,604
B01 Open Coal Fire	£10,036	£24,014	£6,254	£0		£586	£4,977
B02 Solid Fuel Heater		£105,901	£3,419			£1,713	£12,729
B03 Electric Heater		£27,285	£6,443			£1,338	£5,990
B04 Coal effect fire	£17,771		£20,239				£19,252
B05 Gas Fire	£22,422	£26,019	£4,494	£1,235	£965	£2,213	£8,495
B06 Paraffin Heater		£26,336	£2,934			£1,103	£6,760
B07 LPG (Propane) Heater	£100,466	£20,365	£8,457	£3,474		£1,223	£9,886
B08 Camping Heater		£44,399	£2,734	£772		£662	£6,913
B09 Other Heater		£13,674	£3,550	£1,255	£441	£443	£2,951
C01 Fat (Burning)	£51,559	£15,406	£4,124	£524	£1,496	£877	£3,448
F03 Building On Fire	£69,003	£39,473	£11,080	£2,168	£2,007	£2,688	£23,714
F04 Garden Or Bonfire	£88,338	£13,462	£2,918	£790	£576	£859	£3,066

Fire	F05 Uncontained External Fire	£185,472	£25,788	£4,422	£0		£722	£17,771
HWSystem	F01 Central Heating Radiator		£21,362	£5,009	£4,161	£1,379	£1,144	£4,004
	F02 Central Heating Pipe		£86,522	£2,255	£386	£4,503	£965	£2,165
	N06 Tap Splash/Spill		£5,535	£3,578	£2,162	£901	£1,200	£2,022
	Q01 Bathing Immersion	£99,929	£28,780	£9,128	£1,415	£4,375	£3,411	£12,411
	Q02 Sink Immersion			£10,260			£2,592	£6,284
	Q07 Shower		£18,466	£6,254	£0	£772	£1,306	£4,604
Other	A01 Solid Fuel Cooker			£6,176				£6,176
	A02 Gas Hob			£772	£6,176	£1,930	£0	£2,831
	A03 Electric Hob			£2,123			£0	£1,651
	A04 LPG (Propane) Cooker			£1,287				£1,287
	A05 Oven			£772	£0		£772	£632
	A05.1 Oven Door						£0	£0
	A06 Grill			£5,404			£0	£2,702
	A07 Camping Stove			£2,316			£0	£772
	A08 Barbecue			£0			£0	£0
	A09 Other Cooker		£25,093	£2,524	£129		£1,235	£2,110
	B03 Electric Heater		£48,652	£9,792		£0	£0	£10,291
	B05 Gas Fire		£85,697	£8,524			£2,702	£13,423
	B06 Paraffin Heater			£0			£0	£0
	B07 LPG (Propane) Heater			£1,544				£1,544
	B09 Other Heater		£17,762	£1,544	£386		£0	£1,544
	F08 Hotwater Bottle		£7,720	£3,399	£97	£1,351	£526	£1,770
	F09 Burn : Unknown	£64,122	£30,216	£2,380	£1,236	£2,745	£686	£3,971
	F10 Burn from hot object (other)		£34,752	£1,396	£0	£772	£257	£1,023
	P10 Pan handle			£0			£30	£28
	Q03 Steam From Kettle			£386	£154	£1,544	£117	£168
	Q04 Other Steam	£114,326	£8,668	£2,617	£656	£643	£353	£1,736
	Q05 Aqueous solution		£4,632	£1,342	£193	£492	£772	£883
	Q06 Vehicle Radiator	£772	£4,710	£906	£257	£724	£654	£752
	Q09 Scald : Unknown		£9,211	£2,579	£77	£772	£924	£1,795
	R02 Cryotherapy			£772				£772
	R99 Cold burn (other)			£340				£340
	S01 Treadmill			£0				£0
	S99 Friction (other)			£747				£747
	U01 Acid		£21,481	£958	£1,544		£309	£1,548
	U02 Alkali	£3,088	£14,256	£1,256	£0		£309	£1,437
	U03 Hydrofluoric Acid	·	£772	£1,014			£2,316	£1,039
	U04 Cement		£5,599	£1,532	£0		£515	£1,567

Grand Total		£69,779	£23,587	£2,751	£1,206	£1,151	£654	£3,394
(blank)	(blank)		,, 50	£3,629		£772	£2,394	£2,679
	P09 Other Hot Food		£22,790	£2,482	£193	£676	£257	£996
	POP Custaru PO8 Microwaved Substance		£1,544	£1,277	£97	£450	£443	£548
	P07 Custard			£2,278 £0	LU		£300 £0	£063
	P05 Soups/Stews/Curries P06 Milk		110,/33	£2,278	£180	12,310	£379 £300	£1,594 £685
	РО4 Соптее Cup PO5 Soups/Stews/Curries		£0,871 £10,733	£3,392 £6,076	£1,369 £180	£2,316	£340 £379	£1,284 £1,594
	P04 Coffee Cup		£6,871			£386	£340	
	POZ Tea Cup PO3 Coffee Pot		£6,692	£2,140 £888	£531	LØZU	£375 £657	£691
	PO2 Tea Cup		£4,632	£5,115	£926 £531	£1,641 £820	£680 £375	£2,037 £856
	P01 Tea Pot	128,3/3						
	NO9 Other Hot Fluid	£28,373	£15,749	£2,753	£407	£867	£77 £580	£1,761
	N07 Feeding Bottle Warmer		13,000	£386	£0	£1,554	£77	£110
	NO5 Bowl Spill		£9,686	£2,896	£1,319 £294	£1,994	£682	£1,898
	NO4 Hot Water Bottle Spill	E100,009	£7,721	£2,924 £3,965	£1,319	£1,255 £1,369	£540 £586	£1,544 £2,258
	NO3 Saucepan Spill	£106,889	£10,037	£2,766 £2,924	£363	£1,255	£540	£1,508
	NO2 Kettle Spill NO2 Kettle Flex Pull Spill		£14,734 £8,492	£2,766	£386	£1,562 £1,544	£297	£1,568
Spill	NO1 Kettle Spill	130,743	£14,734	£3,211	£608	£1,544 £1,562	£641	£2,340 £2,142
Spill	C01 Fat (Burning)	£2,634 £56,745	£22,117 £16,661	£2,328 £4,597	£3,297 £320	£2,068 £1,544	£793	£2,123 £2,340
	(blank)	£2,634	£40,145 £22,117	£1,801 £2,328	£3,297	£2,068	£256	£17,139 £2,123
	Z09 Other Skin Disease		£40,145	£1,801				£17,139
	ZOZ Epiderfilolysis Bullosa ZO7 Skin Tattoo or Dye reaction			£0			EU	£0
	ZO2 Epidermolysis Bullosa			12,040	EU		£0	£1,482 £0
	W09 Other Radiation			£2,048	£0		£515	£1,482
	W07 Radiotherapy			£0			£129	£01
	W06 Laser	111,595	15,016	£2,235 £281			£172	£2,248 £201
	W02 Sunlamp W03 Sunbed	£11,595	£5,018	£2,235			£1,415 £772	£912 £2,248
	W01 Sunlama	£1,544	£1,950	£1,041 £309	£0		£586	£840
	V09 Other Electrical	£57,606	£14,354	£2,016	£0	£965	£9,469	£5,043
	V04 Discharge Flash (No Electrocution)	£15,859	£33,437	£3,264	£0	£1,029	£1,718	£5,570
	V03 Lightening Electrocution	645.050	622.427	£6,501	60	64.020	64.740	£6,501
	V02 High Tension Circuit Electrocution	£88,780	£44,248	£3,605	£1,930	£772	£1,103	£14,714
	V01 Domestic Circuit Electrocution	£63,672	£26,039	£1,710	£3,860	6772	£839	£2,298
	U09 Other Chemical	£36,781	£24,166	£1,337	£3,185	£1,544	£471	£1,832
	U06 Phosphorous	626 704	624.466	£2,059	62.405	64.544	6474	£2,059
	U05 Petroleum Product	£73,060	£20,093	£2,602	£6,562	£1,930	£772	£7,934

IBID_Yrs	Inc
BURN	Yes
ACUTE_INJURY	1
REFUSAL	0
ADMISSION	(AII)
FIN_YR	(AII)
GROUP_AGE1	Adult



Count of IBID_MAIN_ID	AGE_GRPV1							
TRNID_YR	15-19yrs	20-24yrs	25-34yrs	35-44yrs	45-54yrs	55-64yrs	Grand	d Total
	2003	175	234	442	395	258	142	1646
	2004	176	230	381	388	276	171	1622
	2005	270	256	486	471	332	193	2008
	2006	367	403	710	658	484	305	2927
	2007	492	557	917	834	603	319	3722
	2008	484	620	984	910	703	388	4089
	2009	500	689	1038	1061	806	370	4464
	2010	526	808	1218	1061	901	483	4997
	2011	588	861	1353	1153	1016	500	5471
	2012	510	856	1361	1212	981	556	5476
	2013	634	953	1628	1240	1331	643	6429
	2014	708	1060	1887	1466	1485	701	7307
	2015	361	593	1103	780	813	430	4080
Grand Total		5791	8120	13508	11629	9989	5201	54238

IBID_Yrs	Inc	
BURN	Yes	
ACUTE_INJURY	1	
REFUSAL	0	
ADMISSION	(AII)	
FIN_YR	(AII)	
GROUP_AGE1	Adult	



Count of IBID_MAIN_ID	Commissioning::OD_	NW				
TRNID_YR	Midlands	North	S.East	S.West	Grand	d Total
	2003	173	759	507	207	1646
	2004	219	810	357	236	1622
	2005	208	1019	469	312	2008
	2006	287	1377	872	391	2927
	2007	287	1493	1294	648	3722
	2008	299	1610	1449	731	4089
	2009	662	1605	1594	603	4464
	2010	891	1788	1770	548	4997
	2011	1022	2093	1728	628	5471
	2012	980	2080	1796	620	5476
	2013	866	2482	1951	1130	6429
	2014	689	3100	2078	1440	7307
	2015	198	1650	1284	948	4080
Grand Total		6781	21866	17149	8442	54238


IBID_Yrs	Inc
BURN	Yes
ACUTE_INJURY	1
REFUSAL	0
ADMISSION	(All)
FIN_YR	(All)
GROUP_AGE1	Adult



Count of IBID_MAIN_ID	Injury_Grp								
TRNID_YR	Accelerant	Contact	Fire	HWSystem	Other	Spill	(blank)	Grand	d Total
	2003	318	158	227	51	587	222	83	1646
	2004	381	182	224	67	492	202	74	1622
	2005	564	275	301	70	506	269	23	2008
	2006	674	434	385	121	818	479	16	2927
	2007	805	513	514	131	1058	697	4	3722
	2008	861	609	548	163	1115	784	9	4089
	2009	895	715	572	144	1190	942	6	4464
	2010	889	778	612	172	1397	1144	5	4997
	2011	1010	961	587	181	1477	1250	5	5471
	2012	991	861	531	198	1524	1371		5476
	2013	1097	1112	601	206	1847	1564	2	6429
	2014	1269	1302	588	202	2054	1888	4	7307
	2015	616	660	331	136	1295	1040	2	4080
Grand Total		10370	8560	6021	1842	15360	11852	233	54238

Figure F	P11
----------	-----

IBID_Yrs	Inc
BURN	Yes
ACUTE_INJURY	1
REFUSAL	0
ADMISSION	(AII)
TRNID_YR	(Multiple Items)
FIN_YR	(AII)
GROUP AGE1	Adult



Count of IBID_MAIN_ID	Injury_Grp								
MTH	Accelerant	Contact	Fire	HWSystem	Other	Spill	(blank)	Grand	d Total
	1	672	675	366	219	1141	983	19	4075
	2	632	581	364	195	1156	937	17	3882
	3	780	675	447	209	1274	1013	20	4418
	4	897	684	549	139	1277	1021	16	4583
	5	1020	805	672	143	1475	1038	15	5168
	6	1008	822	636	115	1578	1044	27	5230
	7	1054	923	686	112	1635	1056	18	5484
	8	964	765	589	106	1309	948	21	4702
	9	880	698	475	98	1131	936	26	4244
	10	808	657	374	111	1213	969	20	4152
	11	1050	656	536	178	1131	917	17	4485
	12	605	619	327	217	1040	990	17	3815
Grand Total		10370	8560	6021	1842	15360	11852	233	54238


IBID_Yrs Inc BURN Yes ACUTE_INJURY 1 REFUSAL 0 **ADMISSION** (AII) TRNID_YR (Multiple Items) FIN_YR (All) GROUP_AGE1

Adult



Count of IBID_MAIN_ID	Injury_Grp								
INJURY_DAY	Accelerant	Contact	Fire	HWSystem	Other	Spill	(blank)	Grand	d Total
Mon		1251	1104	672	230	2018	1543	32	6850
Wed		1307	1017	627	263	2211	1546	32	7003
Fri		1445	1192	811	273	2312	1692	30	7755
Sat		1825	1308	1138	307	2062	1797	39	8476
Sun		1554	1344	1030	255	1761	1910	32	7886
Thurs		1254	1202	687	252	2259	1539	33	7226
Tues		1323	1100	606	230	2203	1544	35	7041
Wednesday		58	32	61	2	85	44		282
Monday		59	30	62	4	64	37		256
Saturday		66	50	78	8	62	37		301
Tuesday		63	51	50	5	96	29		294
Friday		53	36	61	4	86	45		285
Sunday		57	48	81	8	58	44		296
Thursday		55	46	56	1	83	45		286
Grand Total		10370	8560	6020	1842	15360	11852	233	54237

IBID_Yrs Inc BURN Yes ACUTE_INJURY 1 REFUSAL 0 **ADMISSION** (All) TRNID_YR (Multiple Items) FIN_YR (All) GROUP_AGE1 Adult



Count of IBID_MAIN_ID	Injury_Grp								
InjTm_Grp	Accelerant	Contact	Fire	HWSystem	Other	Spill	(blank)	Grand	d Total
a_6-9am		561	518	320	237	1157	983	9	3785
b_9-12am		1324	1139	651	271	3001	1682	18	8086
c_12-3pm		1503	1170	739	164	2851	1484	23	7934
d_3-6pm		1777	1582	1142	182	2340	2111	23	9157
e_6-9pm		1753	1563	1086	234	1478	2120	14	8248
f_9-12pm		1020	584	606	143	681	913	16	3963
g_12-3am		951	464	631	110	755	566	11	3488
h_12-3am		305	160	241	85	282	284	1	1358
Grand Total		9194	7180	5416	1426	12545	10143	115	46019

IBID_Yrs	Inc
BURN	Yes
ACUTE_INJURY	1
REFUSAL	0
ADMISSION	(AII)
TRNID_YR	(AII)
FIN_YR	(AII)
GROUP_AGE1	Adult

ALL YEARS

Count of IBID_MAIN_ID	Commissioning::OD_	.NW					
InjTm_Grp	Midlands	North	S.East	S.West	Grand	Grand Total	
a_6-9am		536	1398	1244	607	3785	
b_9-12am		1050	3077	2805	1154	8086	
c_12-3pm		964	2980	2754	1236	7934	
d_3-6pm		1125	3313	3104	1615	9157	
e_6-9pm		958	3006	2746	1538	8248	
f_9-12pm		512	1617	1194	640	3963	
g_12-3am		478	1355	963	692	3488	
h_12-3am		204	518	413	223	1358	
Grand Total		5827	17264	15223	7705	46019	